EXTRAORDINARY MEETING

OF

TAWA COMMUNITY BOARD

MINUTES

Time: 7.00pm Date: Thursday, 20 August 2020 Venue: Tawa Community Centre 5 Cambridge Street Tawa Wellington

PRESENT

Jill Day Graeme Hansen Richard Herbert (Chair) Steph Knight Jackson Lacy Anna Scott Malcolm Sparrow

TABLE OF CONTENTS20 AUGUST 2020

Business Pa			Page No.
1.	Мее	5	
	1.1	Karakia	5
	1.2	Apologies	5
	1.3	Conflict of Interest Declarations	5
	1.4	Tawa Community Board Service Award	5
	1.5	Public Participation	5
	1.6	Items not on the Agenda	5
2.	Ora	Reports	6
	2.1	Oral Reports 20 August 2020	6
3.	Rep	orts	7
	3.1	Resource Consent Applications and Approvals for 10 June 2020 to 29 July 2020	6 7
	3.2	Forward Programme	7
	3.3	Tawa Community Board Discretionary fund - Monthly Allocations 2020/2021	y 7
4.	Committee Reports		8
	4.1	Current & Upcoming Consultation and Engagements	6 8

1 Meeting Conduct

1.1 Karakia

The Chairperson opened the meeting at 7.03pm with the following Karakia:

Kia hora te marino		
Kia whakapapa pounamu te moana		
Hei huarahi mā tatou I te rangi nei		
Aroha atu, aroha mai		
Tātou i a tātou katoa.		

May peace be widespread. May the sea be like greenstone; a pathway for all of us this day. Let us show respect for each other, love for one another.

1.2 Apologies

Moved Richard Herbert, seconded Steph Knight

Resolved

That the Tawa Community Board:

1. Accept the apology received from Robyn Parkinson.

Carried

1.3 Conflict of Interest Declarations

No conflicts of interest were declared.

1.4 Confirmation of Minutes

Moved Jill Day, seconded, Steph Knight

Resolved

That the Tawa Community Board:

1. Approve the minutes of the Tawa Community Board Meeting held on 25 June 2020, having been circulated, that they be taken as read and confirmed as an accurate record of that meeting.

Carried

1.5 Tawa Community Board Service Award

There was no service award recipient.

1.6 Public Participation

There was no public participation

1.7 Items not on the Agenda

There are no new items on the agenda

2. Oral Reports

2.1 Oral Reports 20 August 2020

2.a 24-7 – Murray Lucas (Trustee for Tawa Youth and Families, Principal of Tawa College) and Jason Plimmer (Chairman of Tawa Youth and Families)

Murray Lucas provided an update to the Board on 24-7 youth in schools program in Tawa.

2.b Police Update – Sara Steed (Community Policing Team)

Constable Sarah Steed presented an update to the Board.

2.c Youth Council – Laura Jackson (Deputy Chair) and members Grace Day Shelly Liang and Jackson Lacy (Tawa Community Board Member and Youth Council Member).

The Youth Council members presented to the Board on current activities within Tawa community.

2.d Wellington Water – Ben Fountain (Chief Advisor)

Ben Fountain updated the Board on the flood works around the Tawa area.

2.e Gisella Carr (Head of Arts, Culture and Community Services) and team via zoom

Jonathan Moore presented to the Board the history and statistics for Linden and Tawa.

2.f Tawa Community Board members' updates

Tawa Community Board members provided their verbal updates.

Moved Richard Herbert, seconded Malcolm Sparrow

Resolved

That the Tawa Community Board:

- 1. Receives the information.
- 2. Thanks the presenters for their oral reports.

Carried

Attachments

1 Oral Report: Linden Presentation

3. Reports

3.1 Resource Consent Applications and Approvals for 16 June 2020 to 29 July 2020

Moved Richard Herbert, seconded Jackson Lacy

Resolved

That the Tawa Community Board:

1. Receives the information.

Carried

3.2 Forward Programme

Moved Richard Herbert, seconded Jill Day

Resolved

That the Tawa Community Board:

- 1. Receive the information.
- 2. Approve its current draft work programme subject to any alterations, additions or deletions deemed necessary.

Carried

3.3 Tawa Community Board Discretionary fund - Monthly Allocations 2020/2021

Moved Richard Herbert, seconded Jackson Lacy

Resolved

That the Tawa Community Board:

- 1. Receives the information.
- 2. Notes the invoice received for Newsletter printing of \$1050.00 and \$500.00 towards delivering newsletters.

Carried

4. Committee Reports

4.1 Current & Upcoming Consultation and Engagements

Nothing to report.

The meeting concluded at 9.45pm with the reading of the following karakia:

Kia whakairia te tapu Kia wātea ai te ara Kia turuki whakataha ai Kia turuki whakataha ai Haumi e. Hui e. Tāiki e! Restrictions are moved aside, so the pathway is clear to return to everyday activities. Let us be united.

Confirmed:

Chair

EXTRAORDINARY MEETING

OF

TAWA COMMUNITY BOARD

MINUTE ITEM ATTACHMENTS

Time:	7.00pm
Date:	Thursday, 20 August 2020
Venue:	Tawa Community Centre
	5 Cambridge Street
	Tawa
	Wellington

Business

Page No.

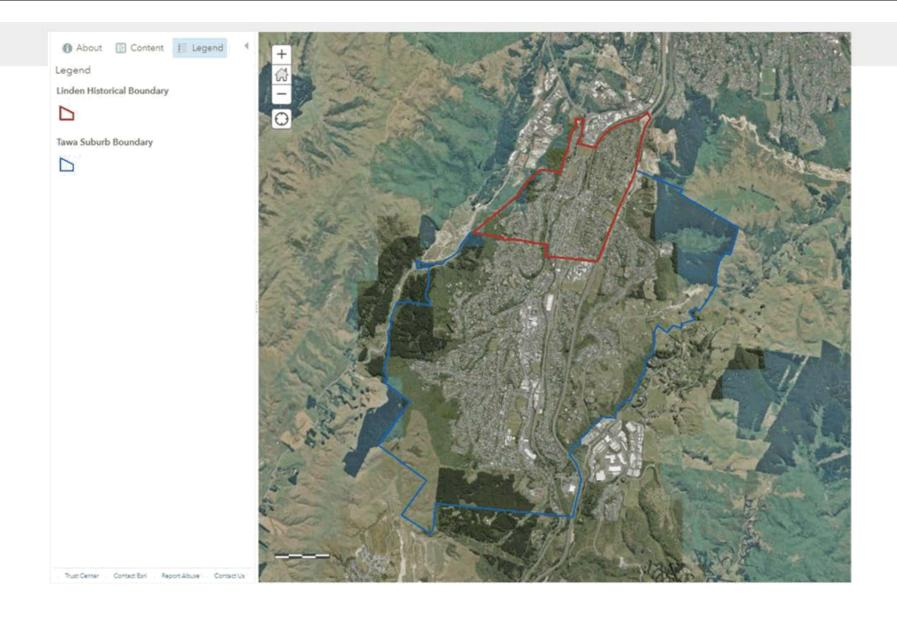
2

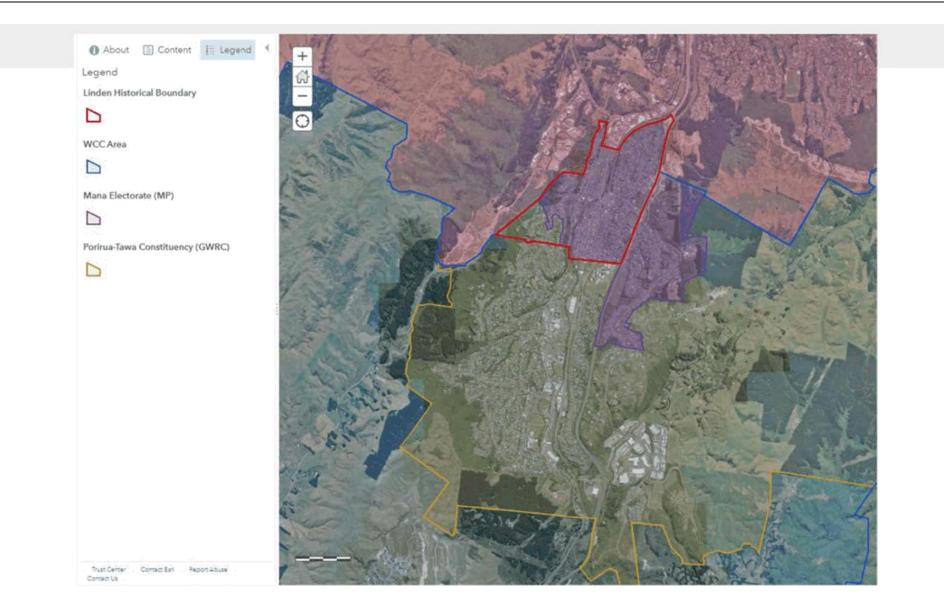
1. Oral Report: Linden Presentation

Linden Summary: Population, Demographics, and Services

Community Services, Aug 2020

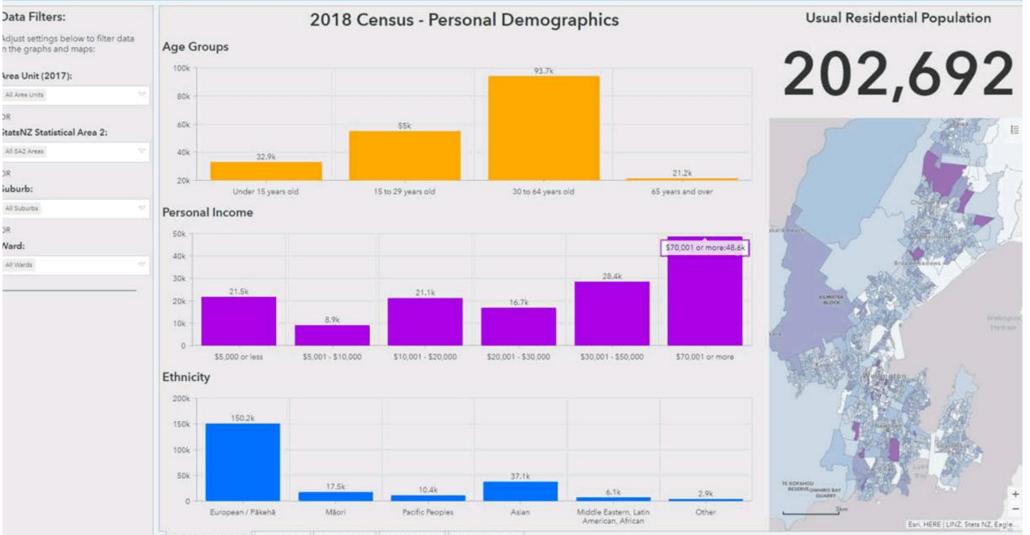
Political Boundaries





Population and Demographics Summary

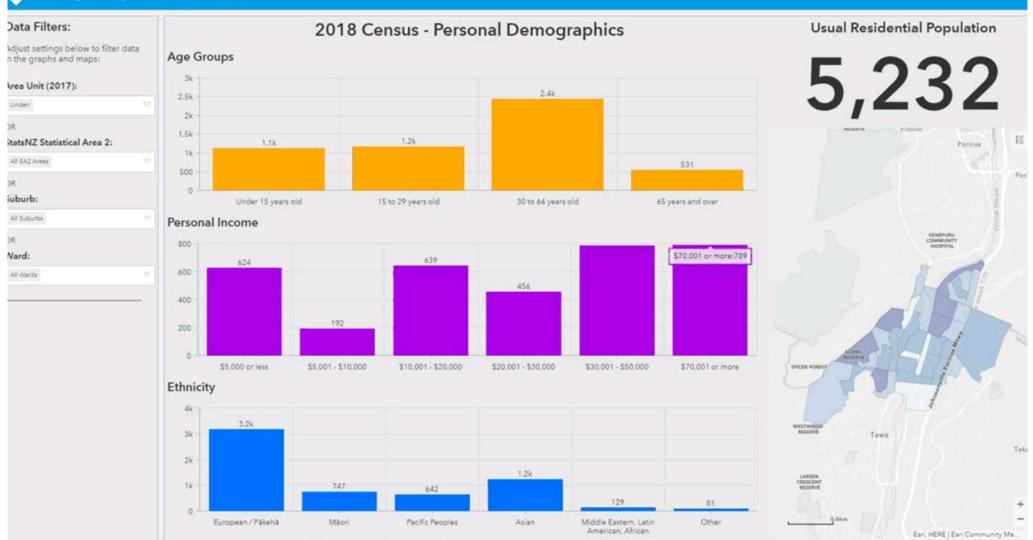
Linden vs Wellington City



Personal Demographics Basic Services Household Data Activity Measures Community Facilities

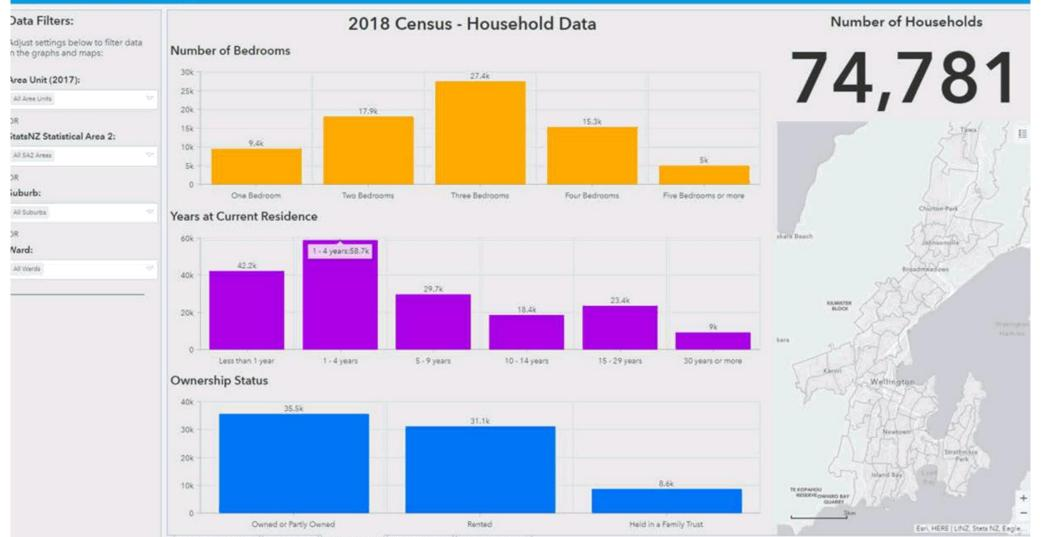
Attachment

ltem



Personal Demographics Basic Services Household Data Activity Measures Community Facilities

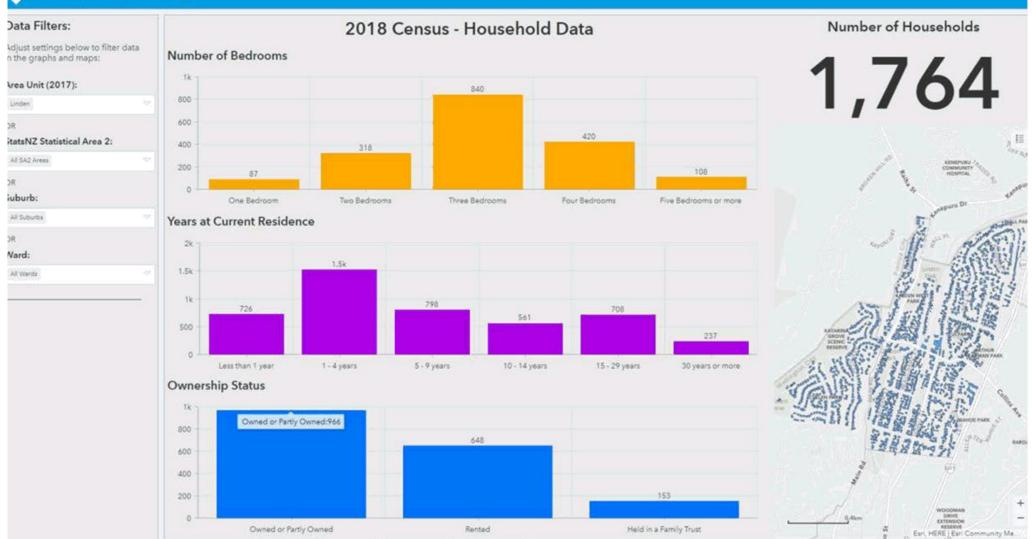
8



Personal Demographical Basic Services Household Data Activity Measures Community Facilities

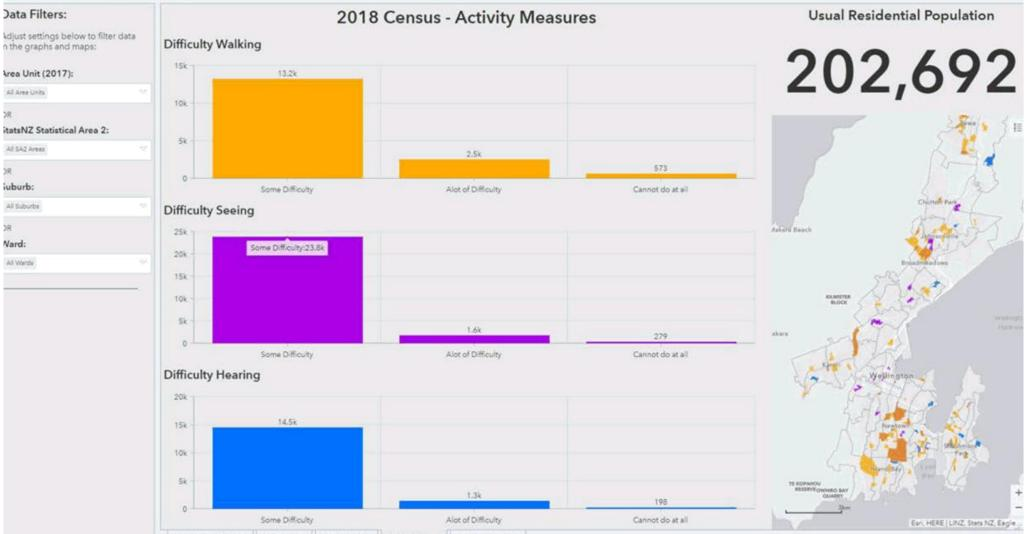
Attachment

ltem



Personal Democraphics Basic Services Household Data Activity Measures Community Facilities

10

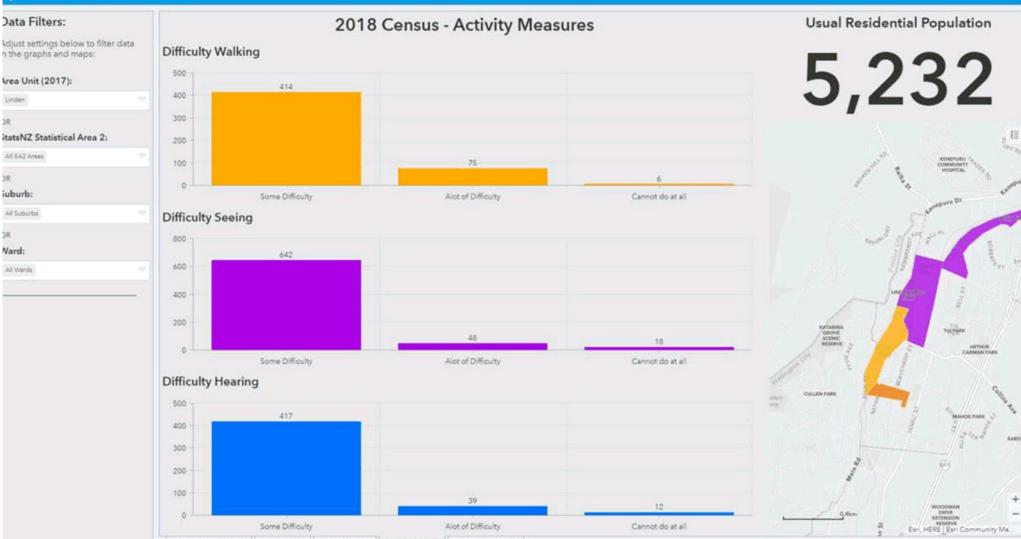


Personal Demotoranhirs Rasir Services Household Data Article Measures Community Facilities

Attachment

ltem

58



Personal Demographics Basic Services Household Data Activity Measures Community Facilities

Services Summary

Linden vs Wellington City

Attachment

ltem

Wellington City - Area Explorer Tool Data Filters: **Usual Residential Population** Basic Services (Food, Education, Health) djust settings below to filter data Food Access h the graphs and maps: 202,692 Area Unit (2017): 11 1 35 🖬 6 🖾 34 🖥 22 All Area Units itatsNZ Statistical Area 2: All SA2 Arees Dairies / Service Stations Farmers Markets Grocery Stores / Greengrocers Supermarkets iuburb: All Suburbs Education 1R Nard: w166 **₽68** ■15 €23 All Wards 0 Early Childhood Centres **Tertiary Education Providers** Primary / Intermediate Schools Secondary Schools **Health Facilities** ■47 ℃39 本1 **General Practitioners** Pharmacles / Chemists Public Hospitals Private Hospitals Esri, HERE | LINZ, Stats NZ, Eagle

Personal Demographica Basic Services Household Data Activity Measures Community Facilities



Personal Demographics Basic Services Household Data Activity Measures Community Facilities

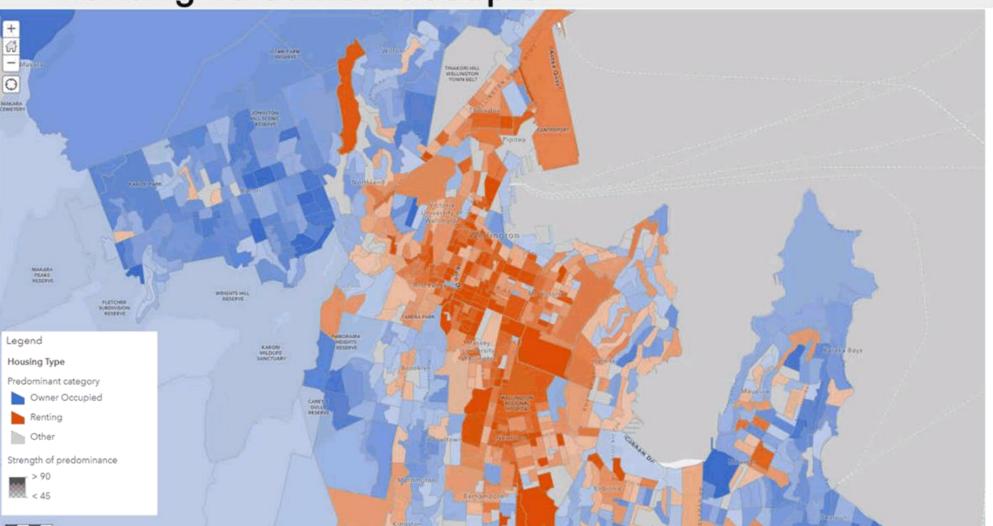
Wellington City - Area Explorer Tool Attachment **Usual Residential Population** Data Filters: **Community Facilities** Adjust settings below to filter data in the graphs and maps: 5,232 Area Unit (2017): $\odot 0$ **₩**0 Linder tatsNZ Statistical Area 2: ltem AS SA2 Areas **Recreation Centres** Swimming Pools uburb: All Suburbs 3R Nard: All Wards **Community Centres** Libraries Playgrounds Parks Esri, HERE J Wellington City Cou

Personal Demographical Basic Services Household Data Activity Measures Community Facilities

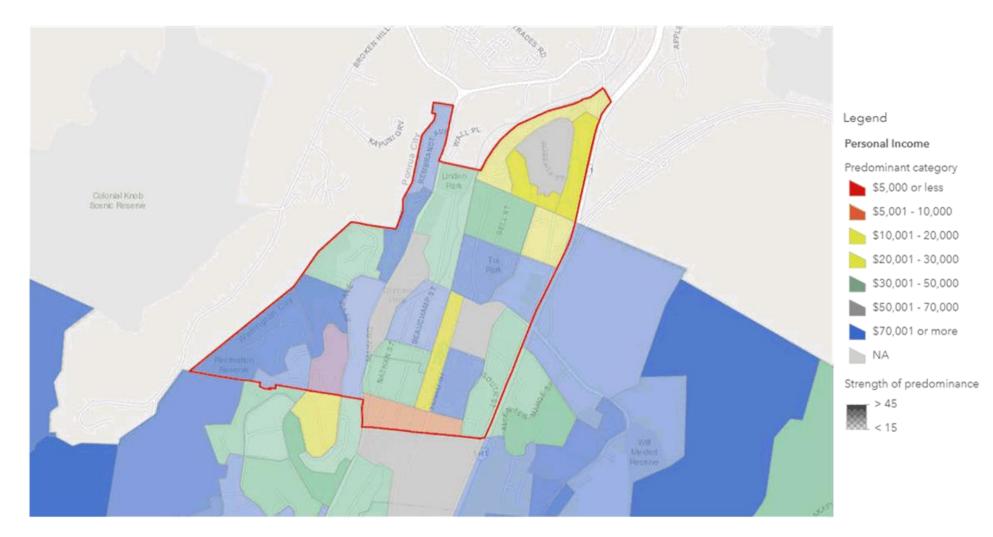
Prominent Group Visualisations (Median vs Mode)

Visualising sub-suburb areas by most prominent rather than by median.

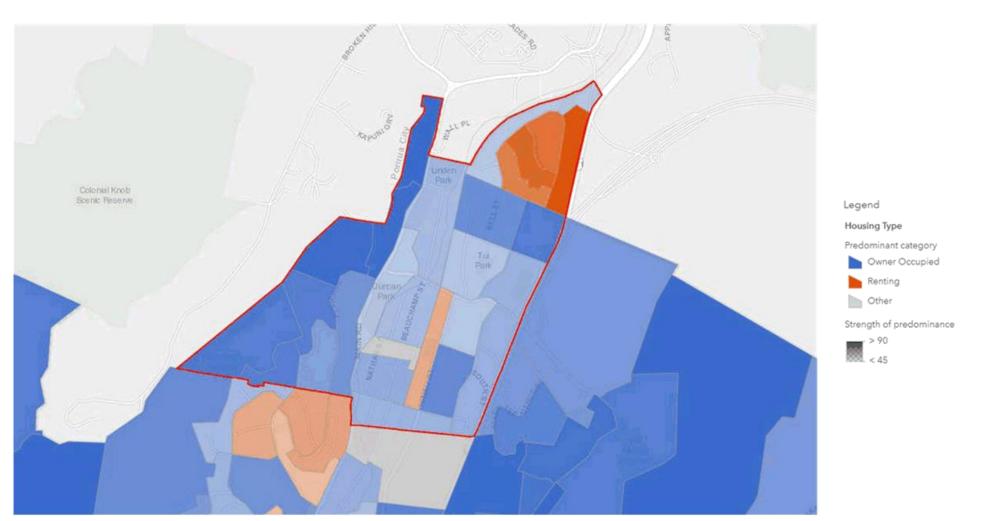
Renting vs Owner-Occupier

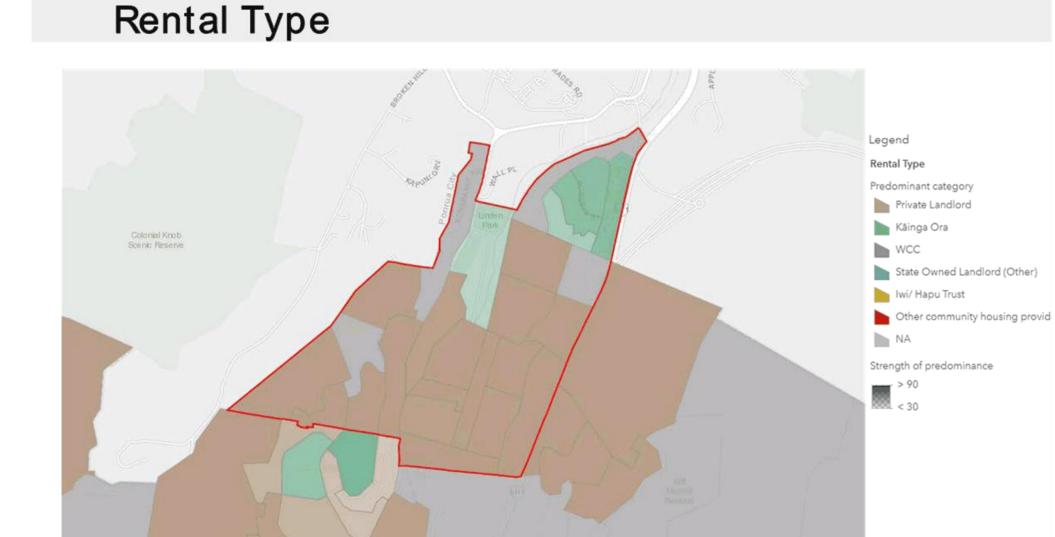


Personal Income

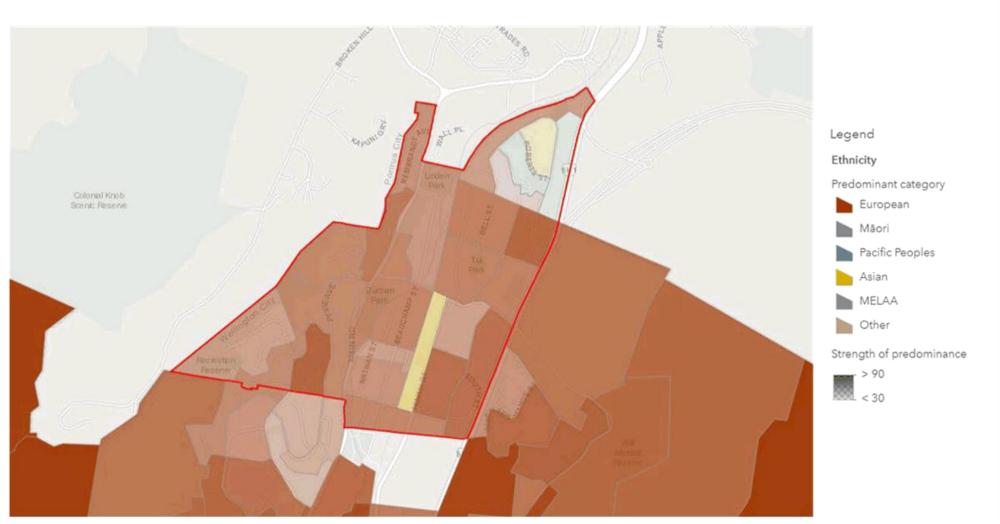


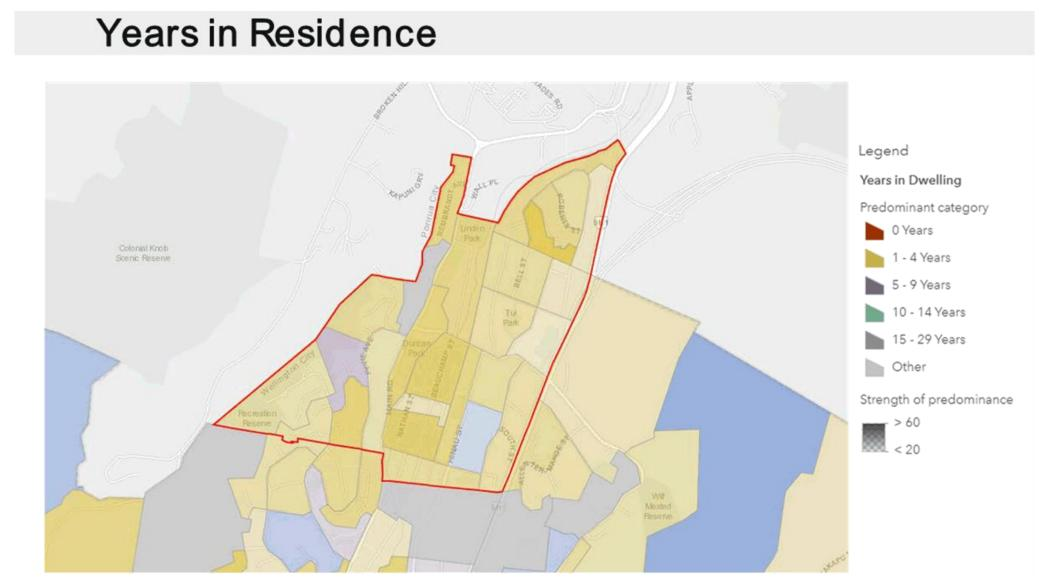
Renting vs Owner-Occupier





Ethnicity

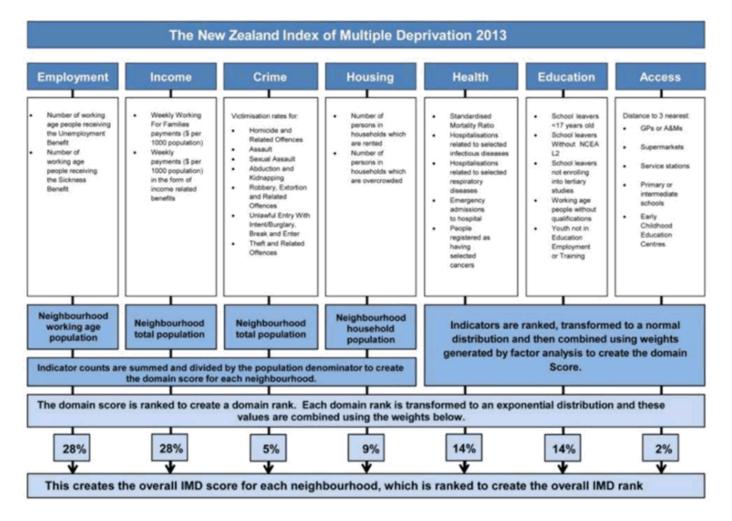




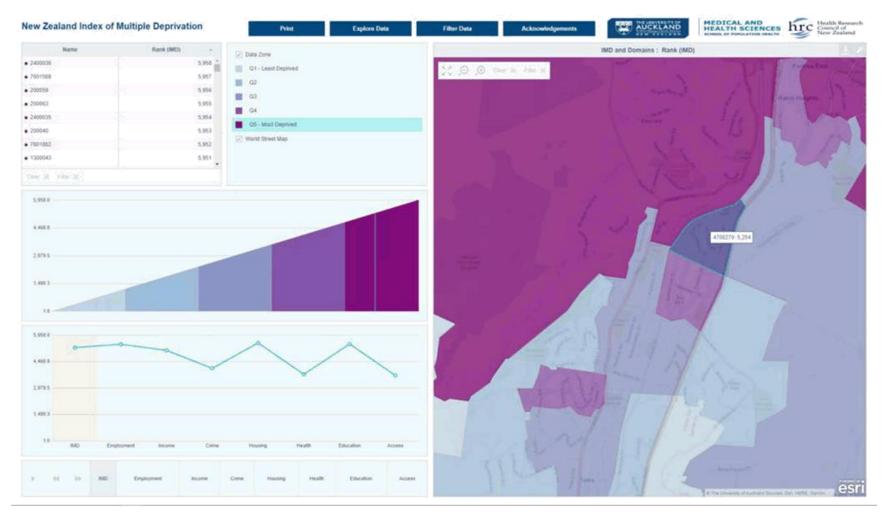
Index of Multiple Deprivation

"A set of tools for identifying concentrations of deprivation in New Zealand across multiple measures."

Index of Multiple Deprivation



Index of Multiple Deprivation



Place Based Tools

Place based Community Dashboard esri A Story Map 🛐 🕊 🤗 O Edt + No saues detected * WFA WFA : Filters only affect the Point Layer Map. Graphs affected by Map Zoom a Layers + WFA_Mester_Wgth WFA_Master_HeatMap + SA2_Dep_2018 + SA1_Dep_2018 I SA2_Broad_Age SA2_Age_Overview WFA_Mester_Wgtn Year is any of 0 selected ٠ ŵ - 0 [25-29] Linden 18,000 [30-34] [35-39] Tawa Central 15,000 [40-44] Tawa North [45-49] 12,000 [50-54] Tawa South [55-59] 9,000 [60-64] [65-70] Grenada North 6,000 [70-74] Takapu-Horokiwi 3,000 [75-79] Makara-Ohariu [80+] 0 2018 0 100 200 300 400 500 600 0 200 1,000 2019 2020